

SPECTROSCOPY SUB-SYSTEM



X-PIPS[™] Detector (SDD)

KEY FEATURES

Detector System Includes:

- Silicon Drift Detector (SDD)
- Be Window
- CMOS Preamplifier
- HV Bias Supply
- Peltier Cooler
- Temperature Controller

PERFORMANCE

- Active Area 15 mm²
- Thickness 0.5 mm
- Typical Resolution 127 eV (FWHM)*
- Energy Range 1 to 30 keV

APPLICATIONS

- X-ray Spectroscopy
- X-ray Fluorescence
- X-ray Diffraction
- Mössbauer Spectroscopy
- Densitometry
- Many More

DESCRIPTION

The X-PIPS Detector is a spectroscopy sub-system sensitive to X-rays and low-energy gamma rays. It comprises a hermetically sealed silicon drift detector (SDD) element with a low noise CMOS reset type preamplifier and Peltier cooler, an HV bias supply, and a temperature controller. The detector element and CMOS preamplifier are cooled and regulated to a stable temperature, ensuring stable operation in changing environmental conditions. The Beryllium entrance window is standard 0.5 mil.

The CMOS preamplifier provides a fast reset time and excellent count rate performance.

The energy resolution is guaranteed within an ambient temperature range of +10 $^{\circ}$ C to +30 $^{\circ}$ C with the default factory settings.

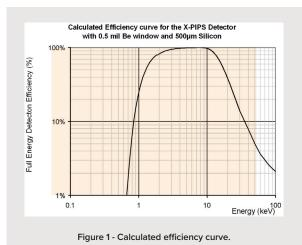
The X-PIPS Detector has an internal multilayer collimator for improved peak to background.

Model	Collimated Active Area (mm²)	Collimator	P/B		Energy Resolution FWHM (eV)*	
					Typical	Warranted
			Typical	Warranted	@ Optimum Rise Time	
SXD15-500-C	15	Multilayer	15000	>12000	127 eV	132 eV

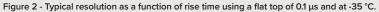
* Energy resolution is given at 5.9 keV (Mn-Ka), with an ambient temperature ranging from +10 °C to +30 °C, on a digital spectroscopy system with trapezoid shaping filter. Cooled to typical operating temperature of -35 °C.



SXD15-500-C X-PIPS DETECTOR (SDD)







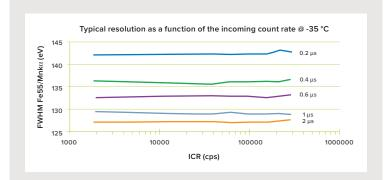


Figure 3 - Typical resolution as a function of the incoming count rate for different peaking times (using a flat top of 0.1 μs and at -35 °C).



SPECIFICATIONS

PERFORMANCE

Gain Stability

- <25 ppm/°C over a range of +10 °C to +30 °C.
- <50 ppm over 24 hours at constant temperature with 1 hour stabilization.

Charge Sensitivity

- Gain is 4 mV/keV $\pm 25\%$.
- Gain tolerance is $\pm 25\%$.

Power Requirements

- Power Input: DC Jack L712RA
- +12 V dc: max 250 mA, typical 120 mA

Outputs and Indicators

- Energy Output: Provides staircase output function with step amplitudes proportional to the absorbed photon energy. The output swing ranges from -2 V to +2 V in open circuit conditions. The reset is a transistor reset. Output impedance is 50 Ω , series connected, dc coupled. SMA female connector.
- Temperature Indicator: Red LED in the rear panel of the X-PIPS Detector housing illuminates when the detector does NOT reach the set-point temperature and therefore is not stabilized.

Physical

- Case Size: 100 x 50 x 33 mm (L x W x H) excluding finger and fixation brackets. Front end is mounted on a 16-pin TO8 header.
 0.5 mil Be window. Finger diameter is 17.8 mm, finger axis is located 10.5 mm from side and 12 mm from bottom of case.
 Finger length including detector front-end is approximately 49 mm.
- Net Weight: 0.24 kg (0.5 lb).

Environmental

- Operating Temperature: 0 to 50 °C (32 to 122 °F).
- Operating Humidity: 0 to 80%, non-condensing.

Ordering Information

• SXD15-500-C.

Accessories

- S502 Genie[™] 2000 Basic Spectroscopy Software for Single Input Applications.
- DSA-LX[®] Desktop Spectrum Analyzer.
- Lynx® Digital Signal Analyzer.



SPC-118-EN-A_DMD-08/2021

Copyright © 2021 Mirion Technologies, Inc. or its affiliates. All rights reserved. Mirion, the Mirion logo, and other trade names of Mirion products listed herein are registered trademarks or trademarks of Mirion Technologies, Inc. or its affiliates in the United States and other countries. Third party trademarks mentioned are the property of their respective owners. MIRION